



TABLE OF CONTENT

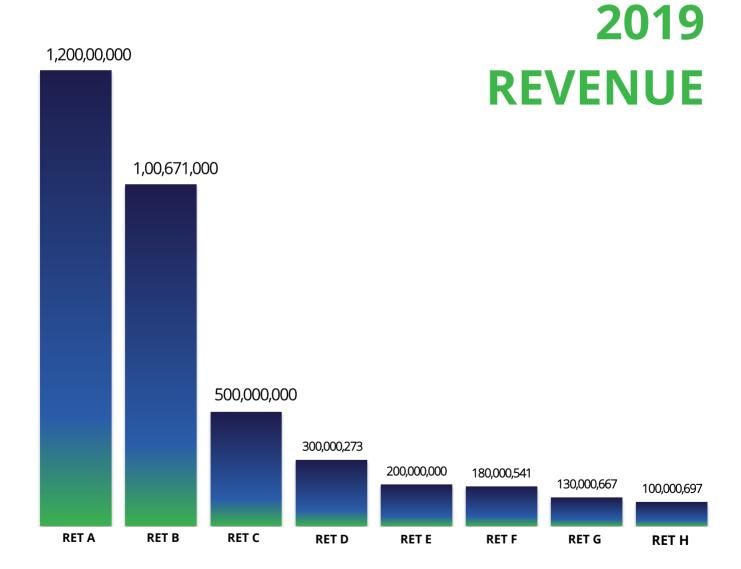
1. Introduction	Page - 04
2. Overview	Page - 05
3. Channel Summary	
a. Hyper/Supermarket	Page - 06
b. Pharmacy	Page - 10
c. Convenience Store	Page - 12
d. E-Commerce	Page - 14
4. Individual Retailer Report	
a. Hyper/Supermarket	
i. AEON	Page - 16
ii. AEON Big	Page - 17
iii. Billion	Page - 18
iv. C-Mart	Page - 19
v. CS Brothers	Page - 20
vi. Eng Hong	Page - 21
vii. FS Family Store	Page - 22
viii. Giant	Page - 23
ix. Hero	Page - 24
x. Hwa Thai	Page - 25
xi. Jaya Grocer	Page - 26
xii. Lulu	Page - 27
xiii. Maslee Express	Page - 28
xiv. Matahari	Page - 29
xv. Midas Merge	Page - 30
xvi. Mydin	Page - 31
xvii. Nirwana Maju	Page - 32
xviii. NSK Trading	Page - 33
xix. Pacific Hyper	Page - 34
xx. Pantai Timor	Page - 35
xxi. Segi Cash Carry	Page - 36
xxii. Songmart	Page - 37
xxiii. Sunshine	Page - 38
xxiv. Tesco	Page - 39
xxv. TF Value Mart	Page - 40
xxvi. The Food Purveyor	Page - 41
xxvii. The Store	Page - 42
xxviii. TMG Mart	Page - 43

TABLE OF CONTENT

b. Pharmacy					
i. AEON Wellness	Page - 44				
ii. AM PM	Page - 45				
iii. BIG	Page - 46				
iv. Caring	Page - 47				
v. Georgetown	Page - 48				
vi. Guardian	Page - 49				
vii. Healthlane	Page - 50				
viii. Multicare	Page - 51				
ix. Watsons	Page - 52				
c. Convenience Store					
i. 7-Eleven	Page - 53				
ii. Econsave Express	Page - 54				
iii. Family Mart	Page - 55				
iv. KK Mart	Page - 56				
v. MyNews	Page - 57				
vi. Pak Grocer	Page - 58				
d. E-Commerce					
i. Baloy	Page - 59				
ii. BigBox Asia	Page - 60				
iii. Bulky	Page - 61				
iv. HappyFresh	Page - 62				
v. Hermo	Page - 63				
vi. Jocom	Page - 64				
vii. Lazada	Page - 65				
viii. Lmall/Lelong	Page - 66				
ix. Motherhood	Page - 67				
x. MyGroser	Page - 68				
xi. NakBeli	Page - 69				
xii. PG Mall	Page - 70				
xiii. Potboy	Page - 71				
xiv. Redtick	Page - 72				
xv. Shopee	Page - 73				
xvi. YouBeli	Page - 74				
e. Specialty					
i. Eco-Shop	Page - 75				
ii. Manjaku	Page - 76				
iii. Mr DIY	Page - 77				

CHANNEL PHARMACY

Lorem ipsum dolor sit amet, consectetuer adipiscing elit, sed diam nonummy nibh euismod tincidunt ut laoreet dolore magna aliquam erat volutpat. Ut wisi enim ad minim veniam, quis nostrud exerci tation ullamcorper suscipit lobortis nisl ut aliquip ex ea commodo consequat. Duis autem vel eum iriure dolor in hendrerit in vulputate velit esse molestie consequat, vel illum dolore eu feugiat nulla facilisis at vero eros et accumsan et iusto odio dignissim qui blandit praesent luptatum zzril delenit



TABLES

MARKET DATA

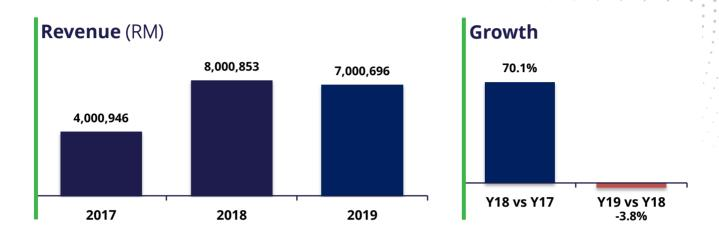
REVENUE	2017	RANK	2018	Rank	2019	Rank	Y18 vs Y17	Y19 vs Y18
Ret A	354,473,000	1	782,424,000	1	1,000,749,000	1	30.6%	20.2%
Ret A	552,794,000	2	219,072,000	2	330,001,000	2	1.9%	5.6%
Ret A	215,795,162	3	389,957,409	3	500,384,105	3	1.8%	1.3%
Ret A	15,479,139	9	10,203,535	7	29,489,273	4	23.3%	8.9%
Ret A	26,400,000	4	41,200,000	4	48,200,000	5	7.5%	1.8%
Ret A	25,181,450	5	49,697,256	5	71,924,541	6	9.6%	1.8%
Ret A	34,063,815	8	47,237,823	9	23,669,667	7	6.2%	4.8%
Ret A	33,569,759	7	37,427,124	8	30,970,697	8	8.8%	8.9%
Ret A	1,293,273	6	1,384,966	6	NA	9	6.4%	NA
GRAND TOTAL	1,300,049,598		1,293,504,113		1,5002,058,283		6.0%	3.3%

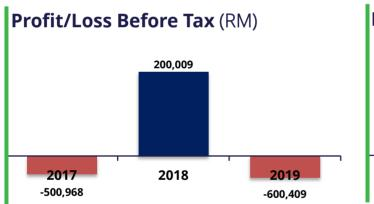
PROFIT/LOSS AFTER TAX	2017	RANK	2018	RANK	2019	RANK
Ret A	100,259,000	1	2,850,000	1	5,020,000	1
Ret A	(65,02,000)	8	(28,010,000)	8	5,940,000	2
Ret A	3,473,536	2	2,886,847	2	1,194,649	3
Ret A	2,245,714	3	2,170,283	3	1,054,576	4
Ret A	1,999,305	7	(429,070)	7	765,173	5
Ret A	674,411	4	1,415,261	4	1,051,466	6
Ret A	513,667	5	(246,692)	6	(1,821,867)	7
Ret A	562,652	6	1,400,494	5	NA	8

PAT MARGIN	2017	2018	2019
Ret A	9.0%	-11.4%	1.4%
Ret A	-6.0%	-21.1%	2.9%
Ret A	5.0%	-4.9%	5.6%
Ret A	3.0%	-0.7%	1.3%
Ret A	4.0%	3.0%	-4.7%
Ret A	2.0%	-3.0%	1.3%
Ret A	2.1%	-0.6%	-2.0%
Ret A	1.2%	2.0%	NA

RETAILER A

Entity Name: Retailer A (Malaysia) Sdn Bhd **Channel:** Hypermarket/ Supermarket







	2017*	2018*	Y18 vs Y17	2019*	Y19 vs Y18
Revenue	4,000,946	8,000,853	70.1%	7,000,696	-3.8%
Profit/Loss before Tax	(500,968)	(200,009)	-105.2%	(600,409)	2.7%
PBT Margin	0.6%	0.0%		1.5%	
Profit/Loss after Tax	(520,000)	120,000	294.2%	(610,009)	-200.3%

Note:

1. Financial year end 31Dec



INTRACK MARKET SERVICES SDN BHD (730339-D)

100/3/021. 129 Offices, Block J, Jaya One, No. 72A, Jalan Universiti, 46200 Petaling Jaya, Selangor, Malaysia

T +603 7491 0681 / **E** soonck@intrack.com.my

www.intrack.com.my | askhargapedia.com.my